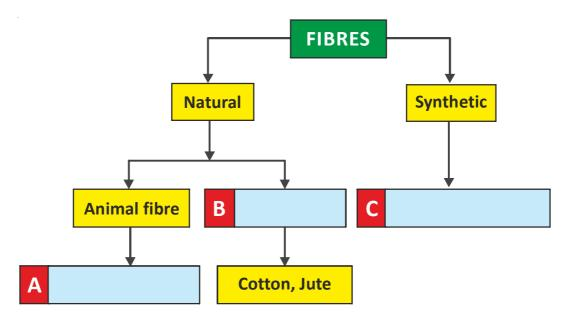


Chapter 3 FIBRE TO FABRIC

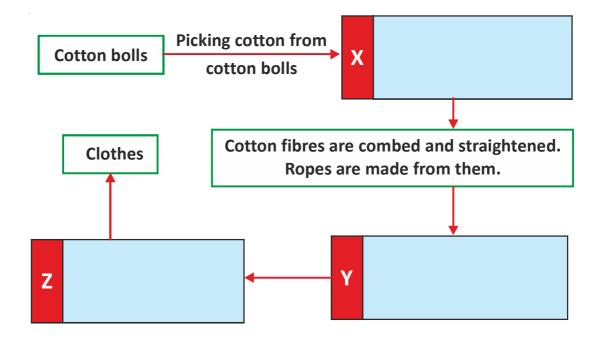


Observe the given flow chat and identify A, B and C.



02 Observ and 'Z'

Observe the given figure carefully. Identify steps 'X', 'Y' and 'Z'.







Chapter 3 FIBRE TO FABRIC



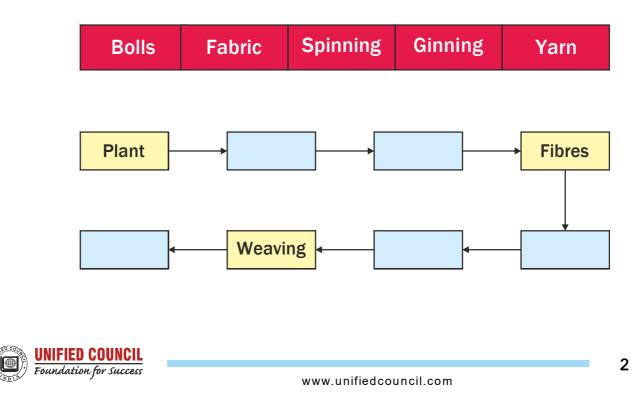
03

Classify the materials given in the box into two groups as given below.

Cotton	Silk	Flax
Wool	Fur	Jute

On burning smells like burning paper	On burning smells like burning hair

Using the words given below make a chain that shows the production of cotton fabric.



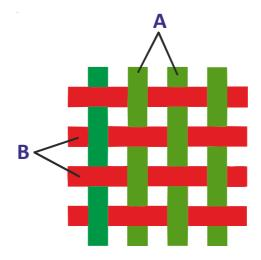


Chapter 3 FIBRE TO FABRIC





Look at the given figure and answer the given questions.



- 1. What is 'A' in the given figure ?
- 2. What is 'B' in the given figure ?
- 3. 'A' and 'B' in the given figure are related to

